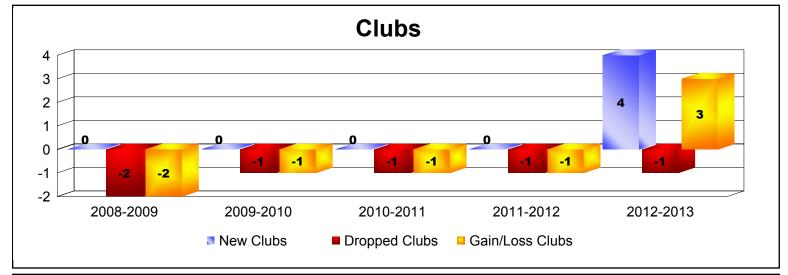
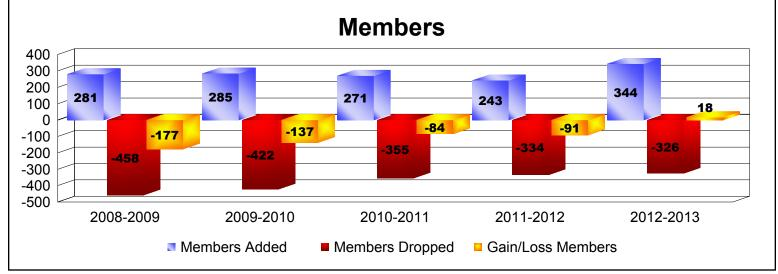
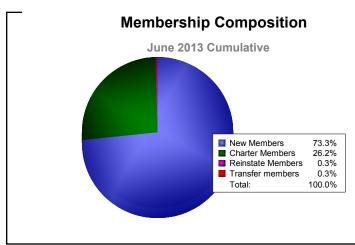
District 334 D

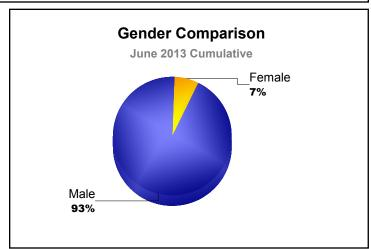
As of June 2013 Cumulative

Year	New Clubs	Dropped Clubs	Gain/ Loss Clubs	New Members	Charter Members	Reinstate Members	Transfer Members	Total Member Added	Total Members Dropped	Gain/ Loss Members
2008-2009	0	-2	-2	275	0	4	2	281	-458	-177
2009-2010	0	-1	-1	282	0	1	2	285	-422	-137
2010-2011	0	-1	-1	265	0	2	4	271	-355	-84
2011-2012	0	-1	-1	239	0	4	0	243	-334	-91
2012-2013	4	-1	3	252	90	1	1	344	-326	18
Average	1	-1	0	263	18	2	2	285	-379	-94









MBR0065 Page 1 of 1 9/12/2013 11:20:07AM